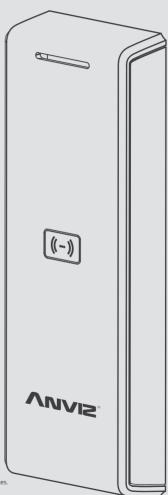


C2SR

Outdoor RFID Reader

Quick Guide V1.1

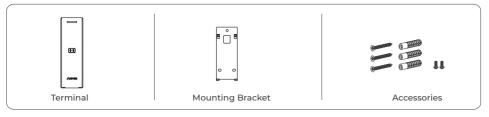


Anviz brand and product are trademarked and protected under law of the United States. Unauthorized use is prohibited.

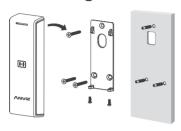
For more information, please visit www.anviz.com, or send email to sales@anviz.com for more help.

©2021 Anviz Global Inc. All Rights Reserved.

1. Parts List



2. Installation Diagram



- 1. Drill outlet hole on the wall for device wiring and 3screw holes on the wall according to the mounting bracket.
- 2. Use the screws to fix the mounting bracket on the wall. Use the screwdriver to tighten thescrew follow the direction indicated, to complete the installation.

3. Wiring Instruction



4. Access Wiring

